Specification of Thermoelectric Module

TEC1-07104

Description

The 71 couples, 30mm × 30mm size module which is made of selected high performance ingot to achieve superior cooling performance and greater delta T up to 70 °C, designed for superior cooling and heating up to 100 °C applications. If higher operation or processing temperature is required, please specify, we can design and manufacture the custom made module according to your special requirements.

Features

- No moving parts, no noise, and solid-state
- Compact structure, small in size, light in weight
- Environmental friendly
- RoHS compliant
- Precise temperature control
- Exceptionally reliable in quality, high performance

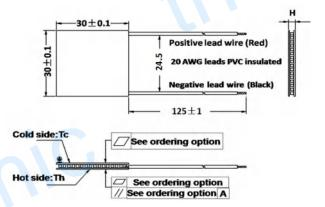
Application

- Food and beverage service refrigerator
- Portable cooler box for cars
- Liquid cooling
- Temperature stabilizer
- CPU cooler and scientific instrument
- Photonic and medical systems

Performance Specification Sheet

Th (°C)	27	50	Hot side temperature at environment: dry air, N ₂	
DT _{max} (°C)	70	79	Temperature Difference between cold and hot side of the module when cooling capacity is zero at cold side	
U _{max} (Voltage)	8.9	9.6	Voltage applied to the module at DT _{max}	
I _{max} (amps)	4.7	4.7	DC current through the modules at DT _{max}	
Q _{Cmax} (Watts)	26.3	28.7	Cooling capacity at cold side of the module under DT=0 °C	
AC resistance (ohms)	1.45	1.56	The module resistance is tested under AC	
Tolerance (%)	± 10		For thermal and electricity parameters	

Geometric Characteristics Dimensions in millimeters



Ordering Option

Suffix	Thickness	Flatness/	Lead wire length(mm)		
Sullix	(mm)	Parallelism (mm)	Standard/Optional length		
TF	0:4.2±0.1	0:0.07/0.07	125±1/Specify		
TF	1:4.2±0.03	1:0.025/0.025	125±1/Specify		
T TEO1 TI' 1 42 + 01 () 1 FI 4 0025 (0 025 ()					

Eg. TF01: Thickness 4.2 ± 0.1 (mm) and Flatness 0.025 / 0.025 (mm)

Manufacturing Options

A.	Solder:	
----	---------	--

B. Sealant:

1. T100: BiSn (Tmelt=138°C)

1. NS: No sealing (Standard)

2. T200: CuAgSn (Tmelt = 217° C)

2. SS: Silicone sealant

3. T240: SbSn (Tmelt = 240° C)

3. EPS: Epoxy sealant

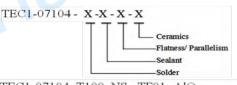
C. Ceramics:

D. Ceramics Surface Options:

1. Alumina (Al₂O₃, white 96%)

1. Blank ceramics (not metalized)

2. Aluminum Nitride (AlN) 2. Metalized Naming for the Module



TEC1-07104-T100-NS-TF01-AlO

T100: BiSn (Tmelt=138°C)

NS: No sealing

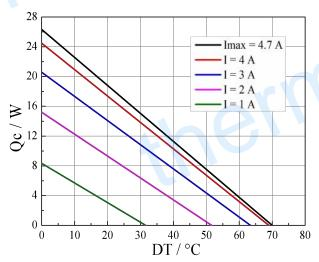
TF01: Thickness ±0.1 (mm) and Flatness/Parallelism 0.025/0.025(mm)

Specification of Thermoelectric Module

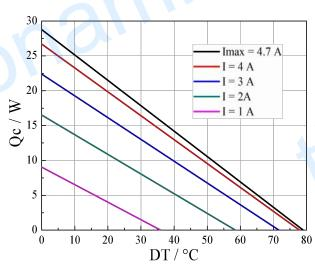
TEC1-07104



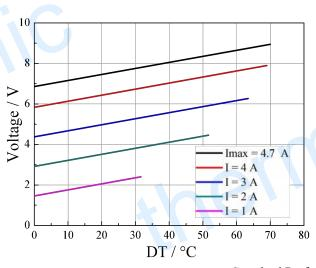
Performance Curves at Th=27 °C

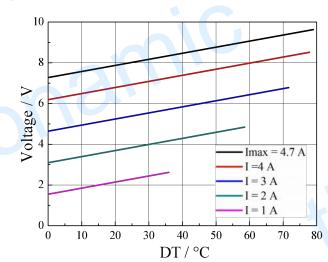


Performance Curves at Th=50 °C

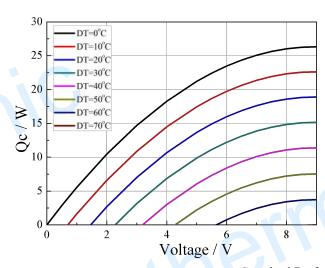


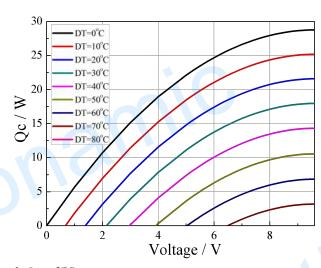
Standard Performance Graph Qc= f(DT)





Standard Performance Graph $V = f(\Delta T)$





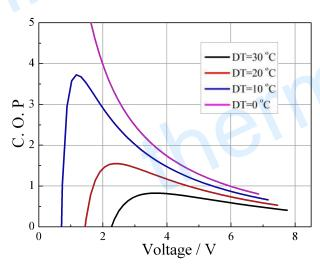
Standard Performance Graph Qc = f(V)

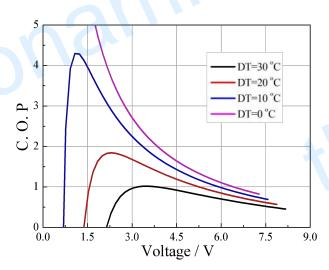
Specification of Thermoelectric Module

TEC1-07104

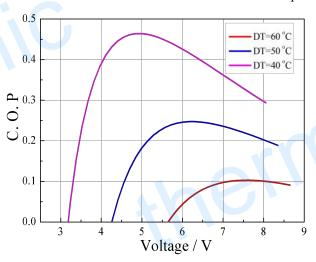
Performance Curves at Th=27 °C

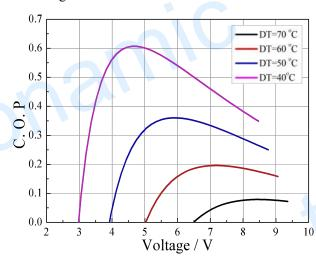
Performance Curves at Th=50 °C





Standard Performance Graph COP = f(V) of ΔT ranged from 0 to 30 °C





Standard Performance Graph COP = f(V) of ΔT ranged from 40 to 60/70 °C

Remark: The coefficient of performance (COP) is the cooling power Qc/Input power (V × I).

Operation Cautions

- Attach the cold side of module to the object to be cooled
- Attach the hot side of module to a heat radiator for heat dissipating
- Operation or storage module below 100 °C
- Operation below I_{max} or V_{max}
- Work under DC